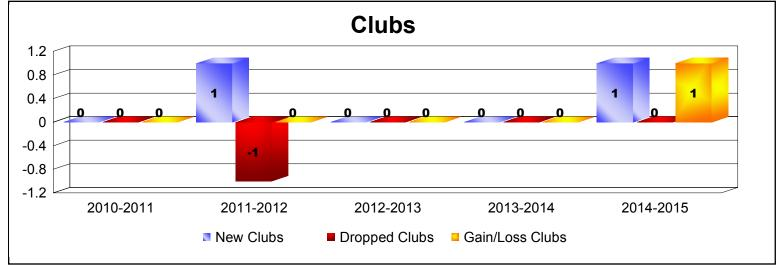
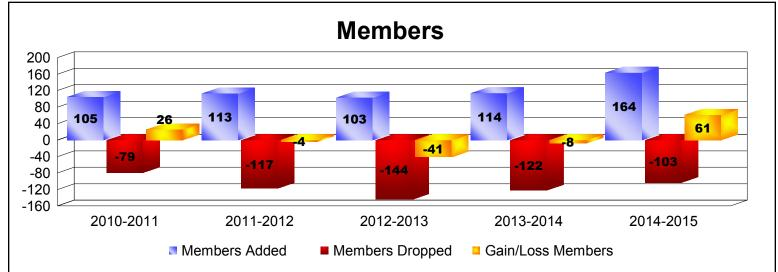
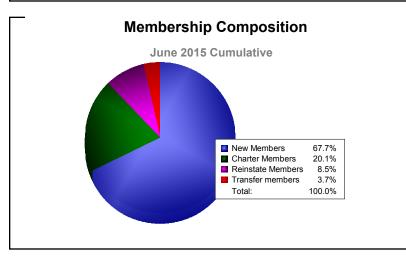
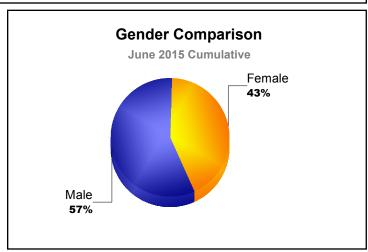
District N 4 As of June 2015 Cumulative

Year	New Clubs	Dropped Clubs	Gain/ Loss Clubs	New Members	Charter Members	Reinstate Members	Transfer Members	Total Member Added	Total Members Dropped	Gain/ Loss Members
2010-2011	0	0	0	100	0	4	1	105	-79	26
2011-2012	1	-1	0	78	26	5	4	113	-117	-4
2012-2013	0	0	0	99	0	2	2	103	-144	-41
2013-2014	0	0	0	92	0	14	8	114	-122	-8
2014-2015	1	0	1	111	33	14	6	164	-103	61
Average	0	0	0	96	12	8	4	120	-113	7









MBR0065 Page 1 of 1 7/23/2015 9:10:39AM